

Oracle BI Roadmap & Visual Analyzer



Ljiljana Perica, Oracle Business Solution Leader Ljiljana.perica@oracle.com



Copyright & 2015 Gracie and/or its affiliates. All rights reserved.



Safe Harbor Statement

The following is intended to outline our general product direction. It is intended for information purposes only, and may not be incorporated into any contract. It is not a commitment to deliver any material, code, or functionality, and should not be relied upon in making purchasing decisions. The development, release, and timing of any features or functionality described for Oracle's products remains at the sole discretion of Oracle.



Oracle Business Analytics Strategy Overview



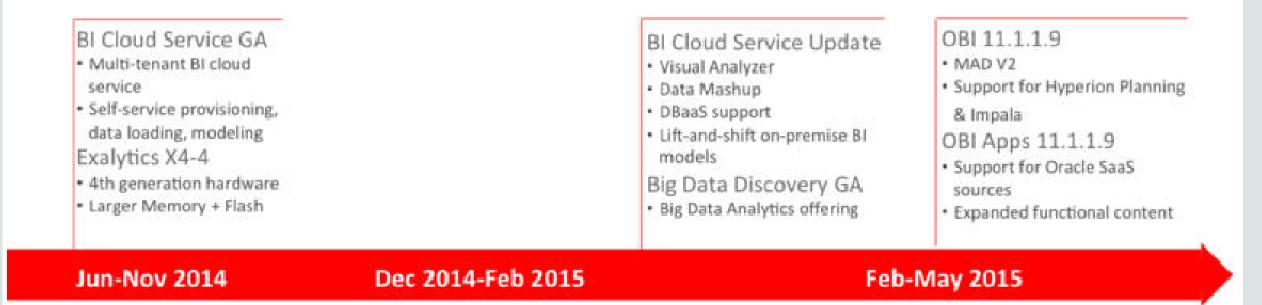
BA strategy: deliver a comprehensive portfolio of offerings, spanning BI technology as well as pre-built applications, to address all your needs – across traditional and big data analytics - deployed in the cloud, or on-premise , using commodity hardware or engineered systems.

Oracle Business Analytics: Focus Areas

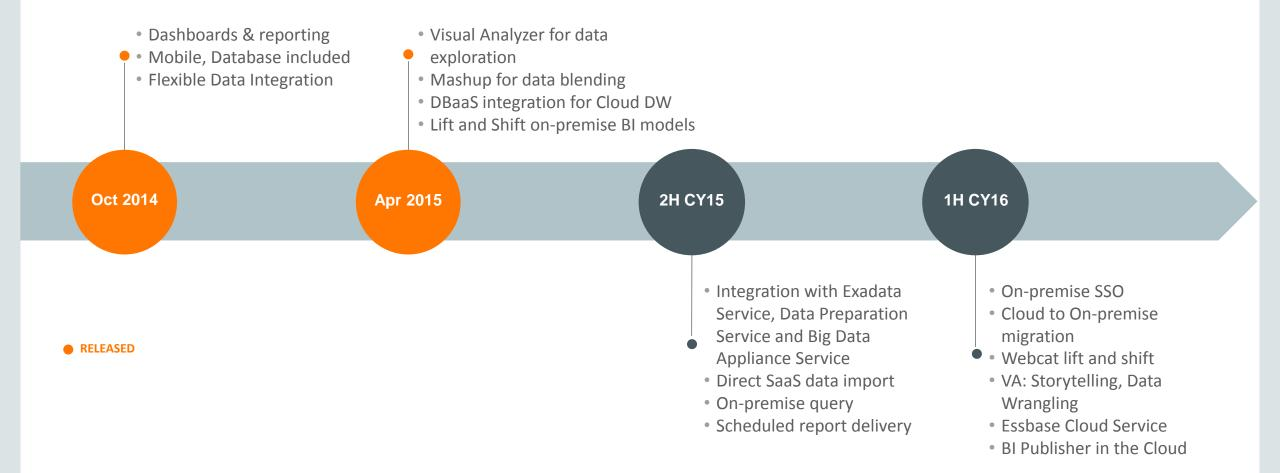
- Business User Self Service
- Analytics in the Cloud
- Mobile Innovations
- Big Data Analytics
- Engineered Systems and In-Memory Analytics



We've been busy this past year ...



BI Cloud Service: Cloud-First Roadmap



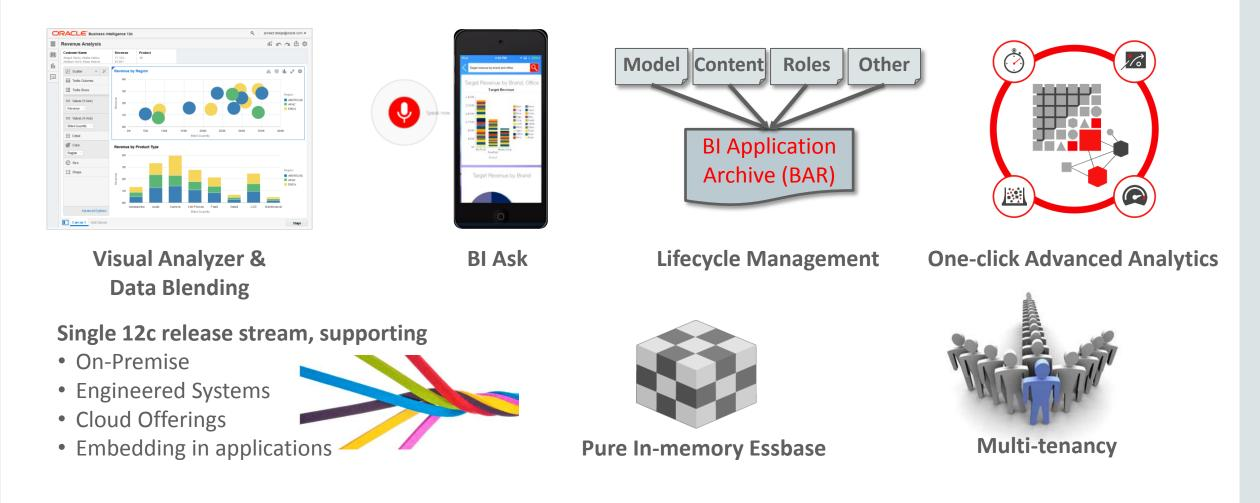
Data Visualization Cloud Service Raw Data to Visual Discovery in Hours....

- Visual analysis for 'do it yourself' LOB users
 - Visual analysis fully featured Visual Analyzer
 - Self service enablement via Data Blending
 - Story Telling for analysts to communicate their findings to others
- No IT support required
 - No RPD or modeling necessary
- Simple: sans the complexity of enterprise BI deployments

 No Answers, No Dashboards, No Thin Client Modeler, No Delivers

ORACLE[®]

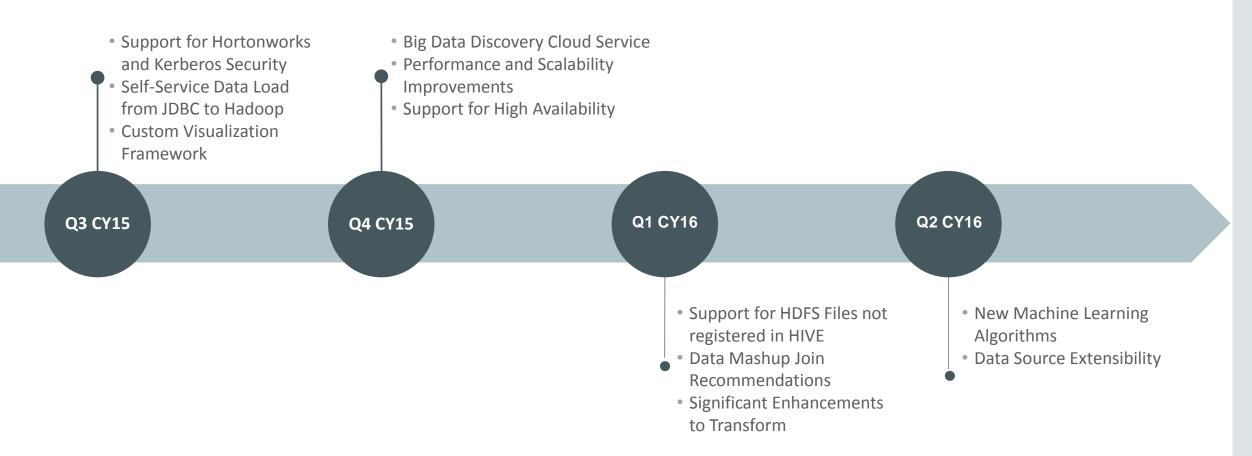
BI 12c On-premise Release: Target GA Q4 CY15



Oracle Big Data Discovery. The Visual Face of Hadoop

- Radically simplify data prep and analysis process
- BDD automatically transforms raw data in Hadoop into interactive, in-memory BI, with no ETL
- Spend your time finding insights by starting with data as-is
- A single intuitive and visual user interface, to... ORACLE Big Data Discovery 1M of 3.4M 1M Ð 74 0 12 **GIÓ HIDDEN # FAVORITES** DATA TYPE Y Sort: By information potential 🗸 🖽 All attributes ATA SET Data Set - Other ChicagoCensus2011 Last modified: 2014-09-10T16:41:24.815Z 0 9 Projects 89 ChicagoCensus20 Napa Sonoma Tuscany Australia ChicagoCrime2011 ant modified: 2014-09-10716-26-14 7177 Refine By Original Source - Othe lecently Viewed Data Set Bordeaux . USAGE 12/01/1996 82 other ChicagoCrime2 Created By Mr Region Date reviewed Score Price Zipcode * CONTENT Tags: aw, classic Contains Dates Data Source: Crimes - 2001_to_prese Data Source: WebPurchaseLogs.xlsx (57076 records) @ (351269 records) (0 0 (60855 meneda) 🗰 🗃 (40632 records) (0 0 Contains Location Language . METADATA eorges Duboeu Liquors Distributed, Inc. Project Tage 81% Most Popular Data Sets View Mor Fresh and appealing for its strait Louis Jadot East Coast Liquors Joseph Drouhin Data Set Taos This clean, dark red Dolcetto of Very impressive, with black cold BeyCo. Random Data For Jonat. Ryan Demo multi-assign Last Modified wine 17% On the tart side, with herhally Zind-Humba Wine and Spirit Wholesal Number of Recon 72 others. Number of Attribut Data Source: y2kBug.xlss very Status somer Name 5 moonth) 🗱 (57076 moords) \square es Analysis: Cu Explore v Transform + Value Grou find explore transform discover share 1,464 Record Count, Record Co through 2011 1,288 w through 2018 1 243 Ô. 14K Ripe
 Tannins
 Fresh
 Fut
 Fut
 Medium-Bodied
 Rich
 Lean
 Crisp
 Long
 Full-Bodied
 Smooth 1.082 nk now through 2011 126 Best after 2020 728 Preview Save 10K 478 Best after 2022 1M of 3.4M 1M 20 % NAME # FAVORITES DATA TYPE Y Records sampled All Attribute don potential 🗸 🔚 📰 🖩 = ((p name = ((p.re find and explore big quickly transfor un OC D Sort bubbles by size: data to understand its and en anvone to discove RESULTS TABL V 0 RECORDS SELECTE General make it bet potentia

Big Data Discovery Roadmap



Exalytics Roadmap



- Exalytics X5-4 launch in July 2015
 - More cores: 18 cores/socket, 72 cores/machine
 - 2X Flash 4.8TB
 - Same memory, additional 10G networking
 - Same price as X4-4
- Exalytics T5-8: Possible revision in 1H CY16

